<specification></specification>				
SPEC.No. ASDIQ-SPE-019(Date: May. 3, 2022)0)			
То :				
CUSTOMER'S PRODUCT NAME				
ASDI PRODUCT NAME: SIPM0503A-SERIES				
RECEIPT CONFIRMATION				
UNCONDITIONAL CONSENT CONDITIONAL CONSENT				
APPROVED CHECKED				
ASDI SIGNATURE				
APPROVED CHECKED PREPARED Xianglong Li Liang Wang Jiayin Cai				



Г

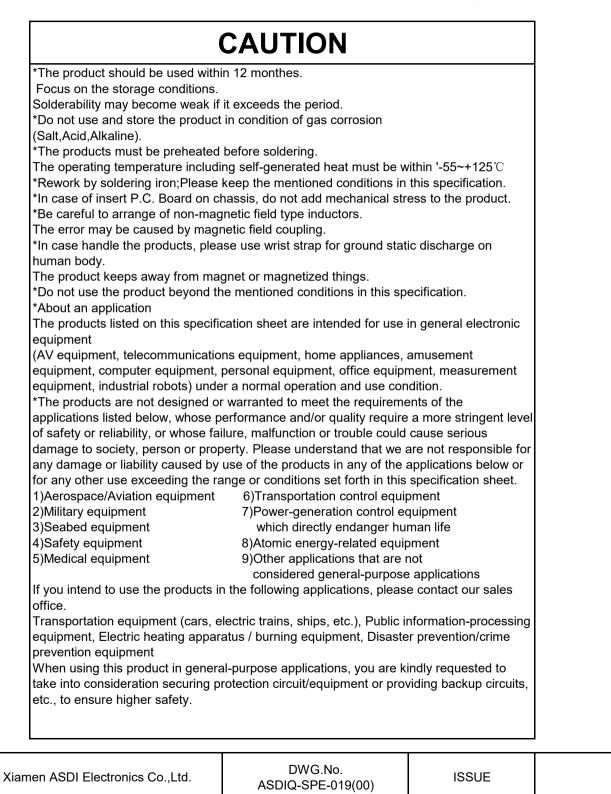
REV.	DATE	DESCRIPTION	APPROVED	CHECKED	PREPARED
00	May. 3, 2022	New release	Xianglong Li	Liang Wang	Jiayin Cai
	-			-	
	-			-	

CAUTION WHEN HANDLING

Before use the products, please read this specification.

CAUTION FOR SAFETY USING

When use the products, be careful to mentioned below for safety using.



CUSTOMER	ASDI PART No.	CUSTOMER'S DWG NO.
	SIPM0503A-SERIES	

1.Applications

Note PC power system, incl. IMVP-6, Switch and servers,Base stations Battery powered devices,SSD modules,DC/DC converter .

2.INDEX

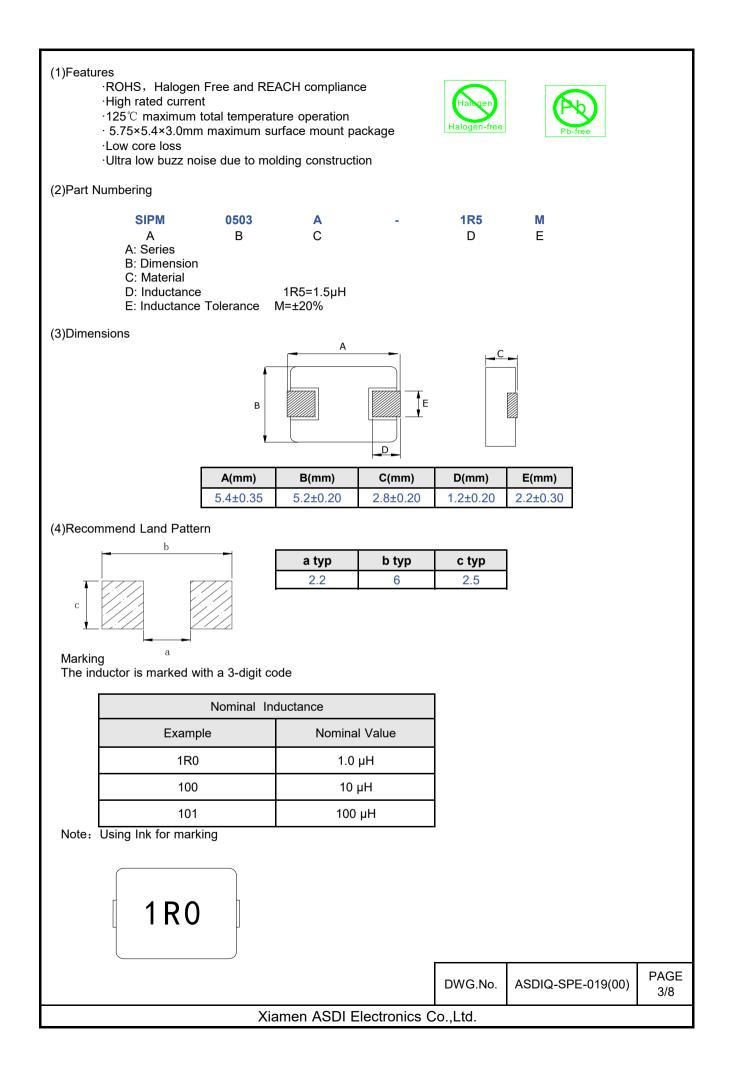
Listed item	Attachment&Tables	Page
1.Features	Please see (1)	3/8
2.Part Numbering	Please see (2)	3/8
3.Dimensions	Please see (3)	3/8
4.Recommend Land Pattern	Please see (4)	3/8
5.Electrical Specifications	Please see (5)	4/8
6.Structure and Components	Please see (6)	5/8
7.Reliability Tests	Please see (7)	5/8
8.Soldering and Mounting	Please see (8)	6/8
9.Packaging Information	Please see (9)	6/8
10.Note	Please see (10)	8/8

3.Manufacturing Location

China

DWG.No.	ASDIQ-SPE-019(00)
DVVG.NO.	ASDIQ-SPE-019(00)

Г



(5)Electrical Specifications

Table 1

	Inductance	DC Resistance	Saturation Current	Heating Rating Current
ASDI Part Number	L0(µH)	DCR (mΩ)	l sat(A)	Irms (A)
	±20% 100 kHz/1V	MAX.	TYP.	TYP.
SIPM0503A-R10M	0.10	3.00	30.0	25.0
SIPM0503A-R20M	0.20	3.90	20.0	14.0
SIPM0503A-R33M	0.33	5.50	18.0	14.0
SIPM0503A-R47M	0.47	8.50	15.0	11.0
SIPM0503A-R68M	0.68	12.0	11.5	9.0
SIPM0503A-1R0M	1.00	14.0	10.0	8.5
SIPM0503A-1R2M	1.20	16.0	9.5	8.5
SIPM0503A-1R5M	1.50	25.0	9.0	8.2
SIPM0503A-2R2M	2.20	29.0	7.0	7.0
SIPM0503A-3R3M	3.30	38.0	6.0	5.5
SIPM0503A-4R7M	4.70	60.0	4.6	4.5
SIPM0503A-6R8M	6.80	90.0	3.6	3.5
SIPM0503A-100M	10.00	125	3.5	3.2
SIPM0503A-150M	15.00	180	2.2	1.7
SIPM0503A-220M	22.00	248	2.3	1.7

Note:

1. All test data is referenced to 25 °C ambient

2. Operating temperature range - 55 °C to + 125 °C

3. Irms (A):DC current (A) that will cause an approximate ΔT of 40 °C(reference ambient temperature is 25 °C)

4. Isat(A):DC current (A) that will cause L0 to drop approximately 30 %

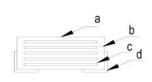
5. The part temperature (ambient + temp rise) should not exceed 125 $^{\circ}$ C under worst case operating conditions.

Circuit design, component placement, PWB trace size and thickness, airflow and other cooling provisions all affect the part temperature. Part temperature should be verified in the end application.

	DWG.No.	ASDIQ-SPE-019(00)	PAGE 4/8
Xiamen ASDI Ele	ectronics Co.,Ltd.		

(6)Structure and Components

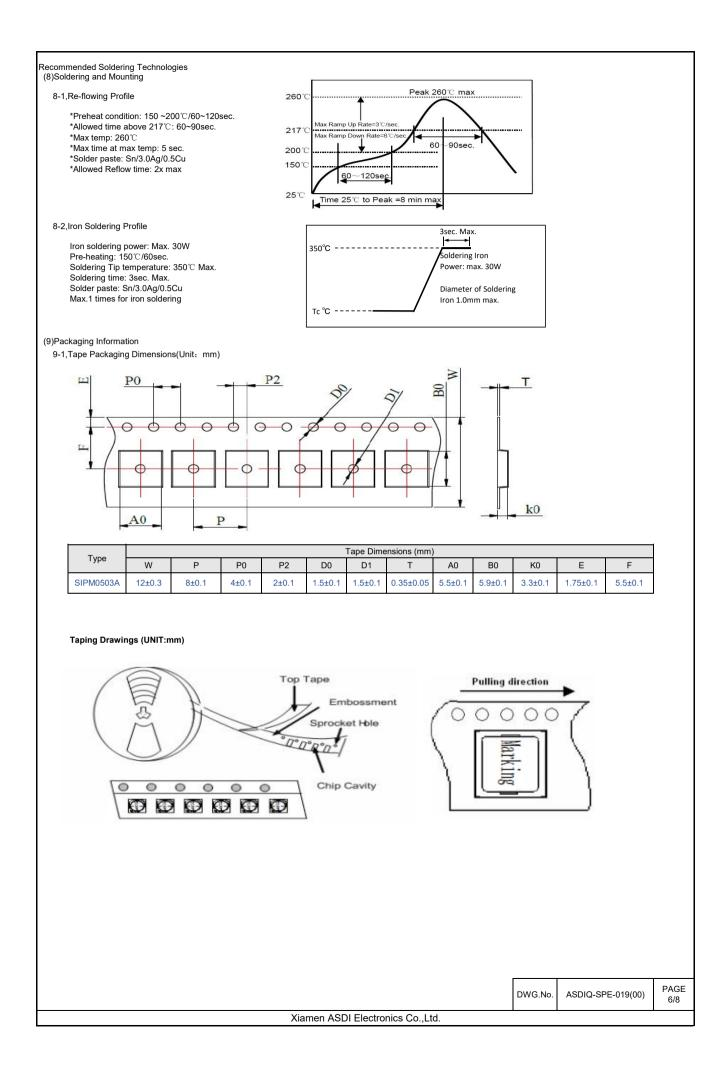
Symbol	Components	Material
а	Marking	Ink (black)
b	Core	Alloy Spongy Powder
С	Wire	Polyamideimide copper wire
d	Terminal	Copper plated with Sn

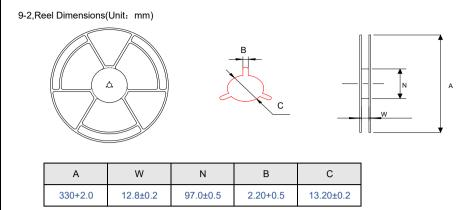


(7)Reliability Tests

	Mechanical Reliability			
No.	Test item	Performance	Test details	
1	Solderability	1. No case deformation or change in apperarance 2. New solder coverage more than 95%	1.Preheat: 155℃±5℃, 60S±2S 2.Solder: lead-free. 3.Temperature: 240℃±5℃, flux 3.0S±0.5S.	
2	Mechanical shock	1. No case deformation or change in apperarance 2. △L/Lo≦±10%	 Acceleration: 100G Pulse time: 6ms 3 times in each positive and negative direction of 3 mutual perpendicular directions 	
3	Mechanical vibration	1.No case deformation or change in apperarance 2. △L/Lo≦±10%	 Reflow: 2times Frequency: 10HZ~55HZ~10HZ, 20 Min/Cycles Amplitude: 1.52 mm Directions: X,Y,Z Time: 12 cycle / direction 	
		Endurance and Reliability Test		
No.	Test item	Performance	Test details	
4	Thermal shock test	Inductance change: Within ± 10% Without distinct damage in appearance	 First -55°C for 30 minutes, last 125 °C for 30 minutes as 1 cycle. Go through 1000 cycles. Max transfer time is 3 minutes. Measured at room temperature after placing for 24±2 hours 	
5	Humidity Resistance	Inductance change: Within ± 10% Without distinct damage in appearance	1.Reflow 2 times, 2.85°C,85%RH,1000 hours 3.Measured at room temperature after placing for 24±2 hours	
6	Low temperature storage	Inductance change: Within ± 10% Without distinct damage in appearance	 Temperature: -55 ± 2°C Time: 1000 hours Measured at room temperature after placing for 24±2 hours 	
7	High temperature storage	Inductance change: Within ± 10% Without distinct damage in appearance	1. Temperature: +125 ± 2°C 2. Time: 1000 hours 3. Measured at room temperature after placing for 24±2 hours	

DWG.No. ASDIQ-SPE-019(00)





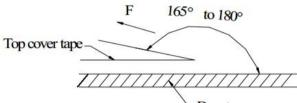
9-3, Packaging Quantity

T		Standard Quantity	
Туре	Reel	Inner box	Carton box
SIPM0503A	2000 pcs / reel	4Reel / box (8000 pcs)	4 Middle boxes, (32,000 pcs)

9-4, Peel force of top cover tape

The peel speed shall be about 300mm/minute

The peel force of top cover tape shall be between 0.1 to 1.3 N





Label

9-5,Reel Label

- ·Label on the reel
- ·Customer's part Number
- ·Lot Number
- ·Quantity
- ·Date code
- ·Shipping Label
- ·Customer's part Number
- ·Manufacturer's part Number
- Quantity
- ·Date code

9-6, Inner Box

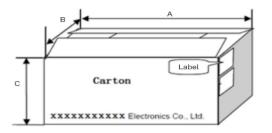
Packing Type	A (mm)	B (mm)	C (mm)
Inner Box	335	70	340

DWG.No.

ASDIQ-SPE-019(00)	PAGE
	7/8

Xiamen ASDI Electronics Co.,Ltd.

9-7,Carton



Packing Type	A (mm)	B (mm)	C (mm)
Туре	360	360	360

(10)Note

·Storage Conditions

To maintain the solderability of terminal electrodes:

- 1. ASDI products meet IPC/JEDEC J-STD-020D standard-MSL, level 1.
- 2. Temperature and humidity conditions: Temperature: 5 to 30deg.C, Humidity: 75% Max.
- 3. Recommended products should be used within 12 months form the time of delivery.
- 4. The packaging material should be kept where no chlorine or sulfur exists in the air. Transportation
- 1. Products should be handled with care to avoid damage or contamination from perspiration and skin oils.
- The use of tweezers or vacuum pick up is strongly recommended for individual components.
- 3. Bulk handling should ensure that abrasion and mechanical shock are minimized.

	DWG.No.	ASDIQ-SPE-019(00)	PAGE 8/8
Xiamen ASDI Electronics Co.,Ltd.			