	<	SPECIFI	CATION	 >		
				PEC.No. ate:	ASDIQ-SPE-05 Jun. 21, 2022	7(00)
То :						
		CUSTOMER'S PRO	DUCT NAME			
		ASDI PRODUCT NA	AME:			
		SIPM0618C-SERIE	ES			
	•			•		
RECEIPT CONFI						
UNCO	NDITIONAL (CONSENT	CONE	DITIONA	L CONSENT	
	APPR	OVED	СН	ECKED		
ASDI SIGNATURI	Ξ					
API	PROVED	CHECKED	PREPARED			
Xial	nglong Li	Liang Wang	Jiayin Cai			



REV.	DATE	DESCRIPTION	APPROVED	CHECKED	PREPARED
00	Jun. 21, 2022	New release	Xianglong Li	Liang Wang	Jiayin Cai

CAUTION WHEN HANDLING

Before use the products, please read this specification.

CAUTION FOR SAFETY USING

When use the products, be careful to mentioned below for safety using.

CAUTION

*The product should be used within 12 monthes.

Focus on the storage conditions.

Solderability may become weak if it exceeds the period.

*Do not use and store the product in condition of gas corrosion

(Salt, Acid, Alkaline).

*The products must be preheated before soldering.

*Rework by soldering iron; Please keep the mentioned conditions in this specification.

*In case of insert P.C. Board on chassis, do not add mechanical stress to the product.

*Be careful to arrange of non-magnetic field type inductors.

The error may be caused by magnetic field coupling.

*In case handle the products, please use wrist strap for ground static discharge on human body.

The product keeps away from magnet or magnetized things.

*Do not use the product beyond the mentioned conditions in this specification.

*About an application

The products listed on this specification sheet are intended for use in general electronic equipment

(AV equipment, telecommunications equipment, home appliances, amusement equipment, computer equipment, personal equipment, office equipment, measurement equipment, industrial robots) under a normal operation and use condition.

*The products are not designed or warranted to meet the requirements of the applications listed below, whose performance and/or quality require a more stringent level of safety or reliability, or whose failure, malfunction or trouble could cause serious damage to society, person or property. Please understand that we are not responsible for any damage or liability caused by use of the products in any of the applications below or for any other use exceeding the range or conditions set forth in this specification sheet.

1)Aerospace/Aviation equipment
2)Military equipment
3)Seabed equipment
4)Safety equipment
5)Medical equipment
6)Transportation control equipment
7)Power-generation control equipment
which directly endanger human life
8)Atomic energy-related equipment
9)Other applications that are not

considered general-purpose applications

If you intend to use the products in the following applications, please contact our sales office.

Transportation equipment (cars, electric trains, ships, etc.), Public information-processing equipment, Electric heating apparatus / burning equipment, Disaster prevention/crime prevention equipment

When using this product in general-purpose applications, you are kindly requested to take into consideration securing protection circuit/equipment or providing backup circuits, etc., to ensure higher safety.

DWG.No. ASDIQ-SPE-057(00)

ISSUE

Xiamen ASDI Electronics Co.,Ltd.

CUSTOMER	ASDI PART No.	CUSTOMER'S DWG NO.
Each Corporation	SIPM0618C-SERIES	

1.INDEX

Listed item	Attachment&Tables	Page
1.Features	Please see (1)	3/8
2.Part Numbering	Please see (2)	3/8
3.Dimensions	Please see (3)	3/8
4.Recommend Land Pattern	Please see (4)	3/8
5.Electrical Specifications	Please see (5)	4/8
6.Structure and Components	Please see (6)	5/8
7.Reliability Tests	Please see (7)	5/8
8.Soldering and Mounting	Please see (8)	6/8
9.Packaging Information	Please see (9)	6/8
10.Note	Please see (10)	8/8

2.Manufacturing Location

China

DWG.No.	ASDIQ-SPE-057(00)	PAGE 2/8		
Xiamen ASDI Electronics Co.,Ltd.				

(1)Features

- 100% Lead(Pb)-Free and RoHS compliant.High current, low DCR, high efficiency.
- 7.6×6.9×1.8mm maximum surface mount package .
 Operating temperature -55 ℃ ~+125 ℃ (Including self temperature rise) .





Applications

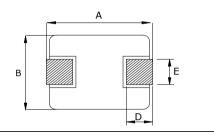
- Note PC power system .DC/DC converter

(2)Part Numbering

SIPM	0618	С	-	1R5	M
Α	В	С		D	E

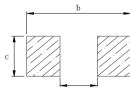
- A: Series
- B: Dimension
- C: Material
- D: Inductance 1R5=1.5uH
- E: Inductance Tolerance M=±20%

(3)Dimensions



A(mm)	B(mm)	C(mm)	D(mm)	E(mm)
7.3±0.3	6.6±0.3	1.6±0.2	1.6±0.3	3.0±0.3

(4)Recommend Land Pattern



a typ	b typ	c typ
3.7	8.4	3.5

Marking

The inductor is marked with a 3-digit code

Nominal Inductance				
Example	Nominal Value			
1R0	1.0µH			
100	10µH			
101	100 μH			

Note: Using Ink for marking



DWG.No. ASDIQ-SPE-057(00)	PAGE 3/8
---------------------------	-------------

(5)Electrical Specifications Table 1

	Inductance	DC Resistance	Saturation Current	Heating Rating Current
ASDI Part Number	L0(µH)	DCR (mΩ)	I sat(A)	Irms (A)
	±20% 100 kHz/1V	MAX.	TYP.	TYP.
SIPM0618C-R22M	0.22	3.00	26.0	16.0
SIPM0618C-R33M	0.33	5.80	22.0	14.0
SIPM0618C-R47M	0.47	7.40	18.0	12.0
SIPM0618C-R68M	0.68	11.0	17.0	10.0
SIPM0618C-R82M	0.82	14.0	15.5	8.5
SIPM0618C-1R0M	1.00	17.0	14.0	7.0
SIPM0618C-1R5M	1.50	25.2	13.0	6.0
SIPM0618C-2R2M	2.20	35.0	11.0	6.0
SIPM0618C-3R3M	3.30	46.0	9.00	5.0
SIPM0618C-4R7M	4.70	76.0	7.00	4.0
SIPM0618C-6R8M	6.80	104	5.50	3.0
SIPM0618C-100M	10.00	160	3.50	2.3

Notes:

- 1. All test data is referenced to 25 °C ambient
- 2. Irms (A):DC current (A) that will cause an approximate ΔT of 40 °C(reference ambient temperature is 25 °C)
- 3. Isat(A):DC current (A) that will cause L0 to drop approximately 30 %
- 4. The part temperature (ambient + temp rise) should not exceed 125 °C under worst case operating conditions.
 - Circuit design, component placement, PWB trace size and thickness, airflow and other cooling provisions
 - all affect the part temperature. Part temperature should be verified in the end application.

	DWG.No.	ASDIQ-SPE-057(00)	PAGE 4/8		
Xiamen ASDI Electronics Co.,Ltd.					

(6)Structure and Components

No.	Components	Material
1	Core	Carbonyl Powder
2	Wire	Polyester Wire or equivalent.
3	Clip	100% Pb free solder(Ni+SnPlating)
4	Paint	Epoxy resin
5	Ink	Halogen-free ketone



(7)Reliability Tests

	Mechanical Reliability						
No.	Test item	Performance	Test details				
1	Solderability	No case deformation or change in apperarance New solder coverage more than 95%	1.Preheat: 155℃±5℃, 60S±2S 2.Solder: lead-free. 3.Temperature: 240℃±5℃, flux 3.0S±0.5S.				
2	Mechanical shock	1. No case deformation or change in apperarance 2. △L/Lo≦±10%	1. Acceleration: 100G 2. Pulse time:: 6ms 3. 3 times in each positive and negative direction of 3 mutual perpendicular directions				
3	Mechanical vibration	1.No case deformation or change in apperarance 2. △L/Lo≦±10%	1. Reflow: 2times 2. Frequency: 10HZ~55HZ~10HZ, 20 Min/Cycles 3. Amplitude: 1.52 mm 4. Directions: X,Y,Z 5. Time: 12 cycle / direction				
	Endurance and Reliability Test						
No.	Test item	Performance	Test details				
4	Thermal shock test	Inductance change: Within ± 10% Without distinct damage in appearance	 First -55℃ for 30 minutes, last 125 ℃ for 30 minutes as 1 cycle. Go through 1000 cycles. Max transfer time is 3 minutes. Measured at room temperature after placing for 24±2 hours 				
5	Humidity Resistance	Inductance change: Within ± 10% Without distinct damage in appearance	1.Reflow 2 times, 2.85℃,85%RH,1000 hours 3.Measured at room temperature after placing for 24±2 hours				
6	Low temperature storage	Inductance change: Within ± 10% Without distinct damage in appearance	1. Temperature: -55 ± 2°C 2. Time: 1000 hours 3. Measured at room temperature after placing for 24±2 hours				
7	High temperature storage	Inductance change: Within ± 10% Without distinct damage in appearance	1. Temperature: +125 ± 2°C 2. Time: 1000 hours 3. Measured at room temperature after placing for 24±2 hours				

	DWG.No.	ASDIQ-SPE-057(00)	PAGE 5/8	
Xiamen ASDI Flectronics Co. Ltd				

Recommended Soldering Technologies (8)Soldering and Mounting

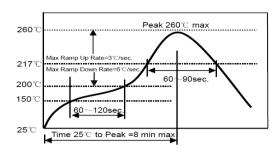
8-1,Re-flowing Profile

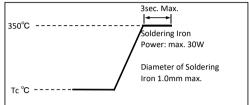
- *Preheat condition: 150 ~200°C/60~120sec. *Allowed time above 217°C: 60~90sec.
- *Max temp: 260℃
- *Max time at max temp: 10 sec.
- *Solder paste: Sn/3.0Ag/0.5Cu *Allowed Reflow time: 2x max

8-2, Iron Soldering Profile

Iron soldering power: Max. 30W Pre-heating: 150°C/60sec. Soldering Tip temperature: 350°C Max.

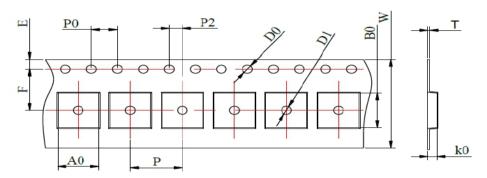
Soldering time: 3sec. Max. Solder paste: Sn/3.0Ag/0.5Cu Max.1 times for iron soldering





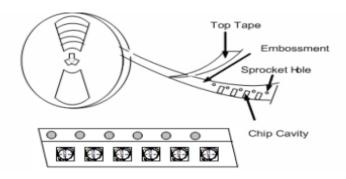
(9)Packaging Information

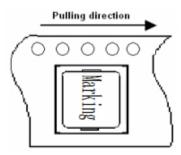
9-1, Tape Packaging Dimensions (Unit: mm)



T	Tape Dimensions (mm)											
Туре	W	Р	P0	P2	D0	D1	Т	A0	В0	K0	Е	F
SIPM0618C	16.0±0.3	12.0±0.1	4.0±0.1	2.0±0.1	1.5±0.1	1.5±0.1	0.35±0.05	6.9±0.1	7.5±0.1	2.1±0.1	1.75±0.1	7.5±0.1

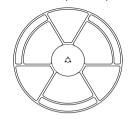
Taping Drawings (UNIT:mm)



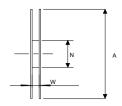


DWG.No.	ASDIQ-SPE-057(00)	PAGE 6/8		
Xiamen ASDI Electronics Co.,Ltd.				

9-2,Reel Dimensions(Unit: mm)







Α	W	N	В	С
330+2.0	16.8+0.2	97.0±0.5	2.20+0.5	13.2±0.2

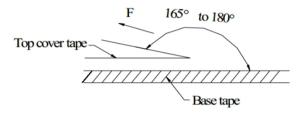
9-3, Packaging Quantity

Tura	Standard Quantity				
Туре	Reel	Inner box	Carton box		
SIPM0618C	2000 pcs / reel	3Reel / box (6000 pcs)	4 Middle boxes, (24000 pcs)		

9-4,Peel force of top cover tape

The peel speed shall be about 300mm/minute

The peel force of top cover tape shall be between 0.1 to 1.3 $\ensuremath{\text{N}}$



Label

9-5,Reel Label

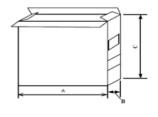
Label on the reel

- ·Customer's part Number
- ·Lot Number
- ·Quantity
- ·Date code

Shipping Label

- ·Customer's part Number
- ·Manufacturer's part Number
- ·Quantity
- ·Date code

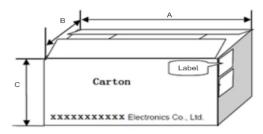
9-6,Inner Box



Packing Type	A (mm)	B (mm)	C (mm)
Inner Box	335	70	340

DWG.No.	ASDIQ-SPE-057(00)	PAGE 7/8			
Xiamen ASDI Electronics Co.,Ltd.					

9-7,Carton



Packing Type	A (mm)	B (mm)	C (mm)
Type	360	360	360

(10)Note

·Storage Conditions

To maintain the solderability of terminal electrodes:

- 1. ASDI products meet IPC/JEDEC J-STD-020D standard-MSL, level 1.
- 2. Temperature and humidity conditions: Temperature: 5 to 30deg.C, Humidity: 75%
- 3. Recommended products should be used within 12 months form the time of delivery.
- 4. The packaging material should be kept where no chlorine or sulfur exists in the air.
- ·Transportation
- 1. Products should be handled with care to avoid damage or contamination from perspiration and skin oils.
- 2. The use of tweezers or vacuum pick up is strongly recommended for individual components
- 3. Bulk handling should ensure that abrasion and mechanical shock are minimized.